


Sizix 659940 Sizzix® Bigz™ L - Box, Cake Pop by Jen Long for WWC™



1. Die-cut from cardstock.



2. Create body of box by adhering the side tab to the opposing side. Close the top of the box. Insert the Cake Pop from the bottom of the box and run the stick through the hole in the top of the box.



3. Fold over the plain tabs. When closing the outer tabs, place the notched points beneath each other so that the points are overlapped.

